Soap: How to Make a Mouse Work in Mid-Air

Patrick Baudisch

Microsoft Research One Microsoft Way Redmond, WA 98102 USA baudisch@microsoft.com

Mike Sinclair

Microsoft Research One Microsoft Way Redmond, WA 98102 USA sinclair@microsoft.com

Andrew Wilson

Microsoft Research One Microsoft Way Redmond, WA 98102 USA awilson@microsoft.com

Copyright is held by the author/owner(s). CHI 2007, April 28 – May 3, 2007, San Jose, USA ACM 978-1-59593-642-4/07/0004.

Abstract

Computer mice do not work in mid air. The reason is that a mouse is really only half an input device—the other half being the surface the mouse is operated on, such as a mouse pad. In this demo, we demonstrate how to combine a mouse and a mouse pad into *soap*, a device that can be operated in mid air with a single hand. We have used soap to control video games, interact with wall displays and Windows Media Center, and to give slide presentations.

Keywords

Soap, input, pointing device, mouse, hardware, optical sensor, mid-air input, 10-foot user interfaces.

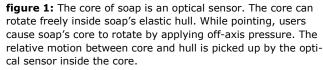
ACM Classification Keywords

H5.2 [Information interfaces and presentation]: User Interfaces. Input devices and strategies; B 4.2 Input Output devices.

Introduction

A wide range of application scenarios require users to control an appliance while standing or walking, such as 10-foot user interfaces, wall displays and projected displays, and augmented reality applications. To handle these application scenarios, several mid-air pointing devices have been proposed. Examples are joystickbased presenter tools, game controllers, gyro mice, accelerometer-based devices, and magnetic trackers.





The mouse, unfortunately, *is not* a mid-air pointing device. Since it requires a surface to operate, it relegates users to a table and excludes them from the scenarios listed above.

A closer look reveals why the mouse does not work in mid air. All input devices, including the mouse, consist of two parts: the part that users move or apply force to, and some sort of reference element. In the case of the mouse, that reference element is the surface the mouse is operated on, typically a table or a mouse pad. Moving the mouse above the surface causes it to lose that reference system. Without it, the mouse is only half an input device and not functional. In this paper, we want to reclaim the mid-air space for the mouse, or at least for a variation thereof.

Soap

Soap is an input device that is based on an optical sensor as used in optical mice. Yet, soap takes its "mouse pad" with it and can therefore be operated in mid-air.

figure 1 shows a soap prototype and illustrates the design. Soap consists of two main elements. The *core* is a roughly lentil-shaped wireless device that contains an optical sensor facing outwards. The *hull*, which consists of elastic fabric, encloses the core. Any relative motion between core and hull is picked up by the optical sensor in the core and reported wirelessly to the appliance soap is connected to, such as a PC.

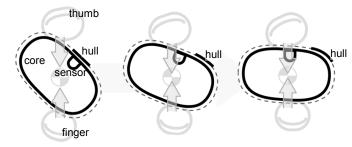


figure 2: The mechanics of soap: As the user applies pressure using thumb and finger, the core rotates to evade the pressure. At the same time, friction between finger and hull holds the hull in place, resulting in relative motion between hull and core.

Since the core is completely surrounded by the hull, users cannot touch the core or move it directly. Instead, users operate soap by applying pressure from the outside as shown in figure 2. Given its particular shape, the core evades pressure, which causes it to rotate independently of the hull. The resulting relative motion between core and hull is reported to the appliance. figure 3 shows the core of one of our prototypes. It is based on a circuit board from a wireless optical mouse that we rewired to fit a 2x2x1'' form factor (5x5x2.5cm). We use a plastic casing to give the device the required shape. The use of a clear casing allows the optical sensor to see the hull.

The model shown allows users to perform a click operation by squeezing the device, which is implemented by placing a micro switch appropriately inside the slightly flexible casing. Some of our prototypes feature additional buttons on the top and on the side. Soap's buttons require pressure comparable to the buttons on a regular mouse. This pressure threshold is high enough to prevent accidental clicks during pointing interactions.

Since the circuitry and wireless connector come from a regular wireless USB mouse, soap is recognized by PCs as a plug&play mouse device. However, the specific design of soap causes its resulting mouse movements to be mirrored. A simple "MouseMirror" program we wrote rectifies this by intercepting and inverting mouse move events using a Windows "mouse hook".




figure 3: The soap core (a) top & (b) bottom view. A micro switch in a slightly elastic casing allows users to generate a click by squeezing the device.

The hull plays a crucial role in the design of soap. It guarantees reliable tracking and prevents the sensor from picking up the unintentional or erratic motion that occurs when moving a finger directly over an optical sensor. We use a hull that is elastic enough to fit tightly around the core. To ensure an effortless interaction, we separate the hull from the core by an additional two layers that hold a lubricant (oil, soap water, or glycerin).

The hull also enables soap's three interaction styles.

Three types of motion

Soap supports three types of motion. Since the device is roughly as long as it is wide, all three interaction styles can be performed in x and in y, allowing users to point freely in 2-space.

Users perform a **joystick interaction** by dragging the fabric on top of the sensor using their thumbs (figure 4a). The rest of the hand holds the device firmly, so that the hull stretches when tracking with the thumb. When the user releases the fabric, the hull returns to its original position. This type of self-centering behavior is reminiscent of a joystick, hence its name. Joystick interaction is soap's fastest and most precise interaction style.

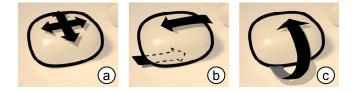


figure 4: Soap supports three interaction styles: (a) joystick, (b) belt, and (c) soap.

Like the mouse, soap is a position input device [2], i.e., any motion over the sensor affects the *position* of the pointer, rather than pointer *speed* (as is the case for rate-controlled devices, such as joysticks). Like any position input device, soap needs to provide a mechanism for users to move across longer distances. Some devices, such as the mouse, offer a clutching motion; other devices, such as a dial, offer infinite motion. Soap offers both; they are called *belt* and *soap* interaction.

Users perform a **belt interaction** by dragging the fabric on top of the device in one direction and the fabric at the bottom of the device in the opposite direction (figure 4b). Users prevent the device from flipping over by applying some vertical pressure. The belt interaction allows users to position a pointer without the selfcentering behavior of the joystick interaction. Repeated belt interactions allow users to move across large distances.

Users perform a **soap interaction** by keeping the hull stationary and instead flipping the core (figure 4c, also figure 2). This may be considered the opposite of a belt interaction. Since this particular motion reminds us of the way one can spin a wet bar of soap in the hand, this interaction style inspired us to call the device soap. A soap interaction requires flipping the device over *twice*, so that the sensor ends up in its original location at the top of the device (using soap with the sensor in the back inverts the direction of the mouse cursor movement, i.e., either left and right or top and bottom directions are flipped).

Soap interactions produce very large motions and are particularly useful for getting across longer distances, e.g., while interacting with large screens.

Scenarios and test applications

We have tried soap in the following four scenarios.

Controlling Microsoft Windows on wall displays We have used soap to interact with the 18-panel 7680x 3072 pixel wall display shown in figure 5. Soap allowed us to do so while walking in front of the display, which was useful for reading details up-close.

The soap interaction style proved particularly useful for this application scenario as it allowed us to move the pointer in increments of one to six screens, depending on the acceleration settings. At the same time, joystick interaction allowed precise manipulation required for the acquisition of a window resize handle, for example.

Similarly, we used soap to control Windows Media Center[™] while sitting on a sofa or walking across the living room.

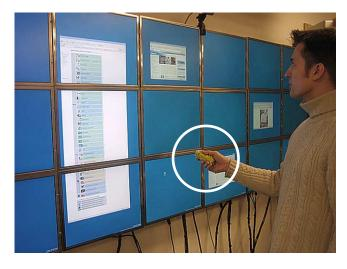


figure 5: Using soap to interact with an 18-panel wall display.

Soap as a presenter tool

We used soap as a replacement for a wireless slide presenter. While traditional presenter tools use joysticks and are therefore rate-controlled, soap supports position input, which we found helpful for pointing. Power-Point requires a click event for advancing slides, which soap provides when squeezed. Simple ink annotations were possible. However, more complex annotations such as scribbling were difficult.

Playing first person shooter games

The predominant input device setup for PC-based first person shooters is a keyboard and a mouse. The keyboard in the non-dominant hand is used for running and strafing; the mouse in the dominant hand controls the view. The latter includes aiming and shooting, which requires very fast and accurate control.

Replacing the mouse with soap and the keyboard with a wireless numeric keypad allowed us to move away from the table and made social settings, such as our sofa, more accessible. To make our numeric keypad "mobile", we turned it upside-down, glued 2 clips to the back, and then clipped it to a pant pocket, as shown in **figure 6** and b. This also allowed resting our hands on the keypad while playing.

While first person shooters require users to be able to continuously look and turn around, the user's vertical view is limited to the 180° range between straight up and straight down. This allowed us to use a specialized version of soap. This version had a longer body that prevented it from flipping over along the y-axis; instead, the device became self-centering along this dimension. Users could calibrate the vertical axis by performing a motion far enough to max it out; then they let it snap back (see Buxton's discussion of the nulling problem [1]).




figure 6: (a) Making the wireless keypad mobile. (b) A demo fest attendee playing Unreal Tournament 2004 using soap and a wireless keypad.

We tested our input device combination with the game Unreal Tournament 2004 (unrealtournament.com), which worked well. After about 30min of game play we beat the game on "novice" level; after 2 hours we beat it at "experienced", one level below our level for mouse-based gaming. We also tested the setup at a company-wide demo event. **figure 6**b shows one of the attendees playing.

Related work

Soap is related to other devices that can be used in mid air. One group includes devices based on gyroscopes and accelerometers, such as the *Gyromouse* (gyration.com), *Tiltable interfaces* [4], or the *Nintendo Wii* (wii.nintendo.com) game controller. Unlike these devices, soap does not pick up motion of the device as a whole. This allows soap users to change their posture or even run with the device without generating undesired input.

The *perific mouse* (perific.com) is a single-hand trackball that shares some of soap's properties. it may also be considered a mechanical mouse turned upsidedown. Turning an optical mouse upside-down and using bare fingers to operate it, unfortunately, does not lead to reliable tracking. In part, this problem inspires soap. By changing the core shape and adding the hull, the resulting device not only tracks reliably, but also offers several new interaction styles, as described earlier.

Conclusions

We presented soap, a mid-air pointing device based on an optical mouse. Soap shares many, but not all, of the strengths of its table-bound ancestor. First, soap is based on an optical sensor, which offers very high resolution sensing. Second, soap is a positioning device, not a rate-controlled device. Third, soap provides a tactile sensation when used, which helps users understand when they have moved and by what amount.

In addition, the *soap interaction* provides additional means for moving across long distances, which makes it an interesting candidate for large display application.

On the flipside, soap belt interaction is comparably slow and requires a more coordinated finger motion than, for example, clutching a mouse. We are currently optimizing the hardware design of soap, addressing issues such as size, wireless range, and materials. We are also working on optimizing the emotional design of soap [3], as several people we observed seemed to enjoy performing belt and soap interactions independent of their original purpose. As part of the design process, we conducted a one day workshop where about 40 people constructed their own soap devices. As future work, we plan to assess the performance of soap using a Fitts' law study.

Acknowledgements

Many people have provided suggestions, materials, access to lab time etc. to this project, in particular Steve Bathiche, Kevin Flick, Hugh McLoone, Ken Hinckley, Jim Crawford, Thamer Abanami, Duane Molitor, Shirlene Lim, and John Lutian. Thanks also to Kim Young for the sketch of a soap mobile audio player used in the video.

References

[1] Baudisch, P., Sinclair, M, and Wilson, A. Soap: a pointing device that works in mid-air. In *Proc. UIST 2006*, 2006, pp. 43-46.

[2] Jacob, R. Human-Computer Interaction: Input Devices. *ACM Computing Surveys,* vol. 28, no. 1, pp. 177-179, March 1996.

[3] McLoone, H. Touchable Objects. In *Proc. International Conference on Affective Human Factors Design,* Asean Academic Press, London, 2001.

[4] Rekimoto, J., Tilting Operations for Small Screen Interfaces. In *Proc. UIST'96.* pp. 167–168.